



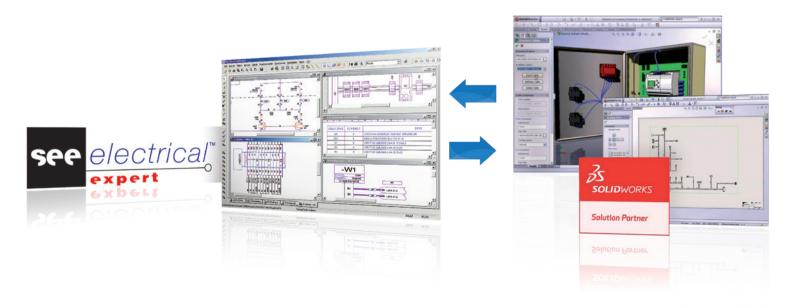
# SolidWorks integration

Integrate mechanical and electrical design

# Enable Collaborative Design between SEE Electrical Expert and SolidWorks and benefit from the advantages of both Electrical and Mechanical CAD packages!

IGE+XAO SolidWorks integration enables:

- wire routing in 3D for vehicles, industrial machines or complex plants with SolidWorks Premium Routing,
- 3D control panel design with SolidWorks Premium,
- documentation management, workflow, and lifecycle control in SolidWorks Enterprise PDM.



# 3D routing

SolidWorks Premium,

SEE Electrical Expert with "SolidWorks interface" module.

#### Features:

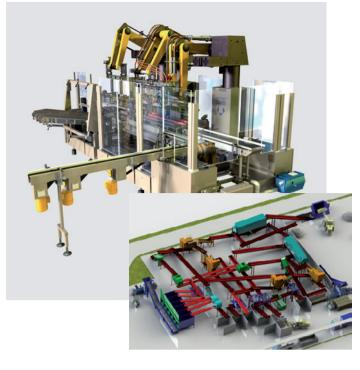
- electrical schematic design data integration from SEE Electrical Expert to SolidWorks 3D models.
- data exchange between SEE Electrical Expert and SolidWorks (components, connectors, terminals, splices and wire list).
- electrical components placement in 3D,
- advanced SolidWorks routing features used for automatically interconnecting electrical components within the 3D model,
- optimal lengths determination for wires, cables and harnesses,
- harness manufacturing documentation (harness flattening in 2D on scale).

#### Benefits:

- synchronization between electrical and mechanical designs,
- time saving (avoid entering data twice),
- increased quality (control data consistency).

## Supported industries:

- automotive, railway, aircraft, machinery industries, etc.
- harness manufacturers.



# 3D control panel design

SolidWorks Premium.

SEE Electrical Expert with "3D Panels" module.

#### Features:

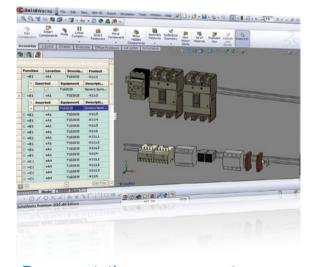
- schematic and 3D panel design integration,
- 3D part placement in SolidWorks of all devices used in SEE Electrical Expert project,
- · automatic snapping placement on mounting rail,
- collision control,
- · consistency check with schematic diagrams,
- panel manufacturing documentation.

#### **Benefits:**

- · no panel mounting fitting errors,
- consistent manufacturing,
- time saving.

#### Supported industries:

- machinery, plant process, power industries, etc.
- panel builders.



## **Documentation management**

SolidWorks Enterprise PDM,

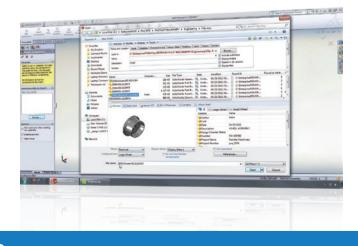
SEE Electrical Expert with "SolidWorks EPDM interface" module.

#### Features:

- secured storage and indexing of SEE Electrical Expert documents in EPDM,
- · document access control,
- · revision management,
- electronic workflow creation.

#### **Benefits:**

- schematic documentation automated publishing,
- design lifecycle control,
- design sharing with mechanical department.





# The IGE+XAO Group

Fax: +33 (0)5 62 74 36 37

Over 70,000 installed licences - 27 years of experience - 26 locations in 17 countries Over 373 employees - Listed on NYSE Euronext since 1997

25 boulevard Victor Hugo - BP 90312 31773 Colomiers Cedex - France Ph: +33 (0)5 62 74 36 36